

Supplier & Garment Tech Portal

Contents

Supplier & Garment Tech Portal	1
Overview	1
Garment Tech	2
Details	2
Fit Spec	
Grading spec	
The Production Portal	

Overview

Our Supplier and Garment Tech Portal is a platform that lets you share garment specs with your suppliers in real-time - from initial sample through size spec, grading spec as well as fabric and trim details.

By working in real time on a shared platform with your suppliers, combined with notifications, instant messaging, and email reminders, you can speed up the 'sample to warehouse' cycle for all your garments.

Once size spec is confirmed, you can seamlessly move on to the grading spec so production can start when you want.

It then moves to our Production Portal where each supplier receives a Purchase Order along with quantities, packing instructions and other relevant details.

You can then follow the timeline from 'order accepted' to 'waiting for materials' to subsequent 'packing'. Lastly is the uploading of shipping information from the supplier ensuring that your warehouse knows exactly what to receive and when.



Once a style is created you place a sample order with your supplier and all the relevant information goes to the portal

Details

Garment Tech Detail		
riginal PO :	PO00203	
EVEL Style :	16612	
ticle :	Orla Jacket	
atus :	New	
Product Info Ta	isks Order Items	
Yarn / Fabric :		
Woven Boucle		
Gauge :		
Weight (KG) :		
0.6		
Country of Origin :		
CN - China		
Washing Instructions In	1:	
40*, Iron ** and P cle	aning	
Back Neck Label / Han	a Tag / Bolybag :	

The header information comes from i.LEVEL.

Product information can be filled in by either the user or the supplier

This information is carried back into i.LEVEL so the information can be used for web and commercial invoices avoiding having to type it all in again



Fit Spec

Development Sample is fitted, and a new spec created with a (hopefully) final fit, however, if need be, more spec measure and fittings can follow.

Fit & Sample comments can be added together with images and drawings etc.



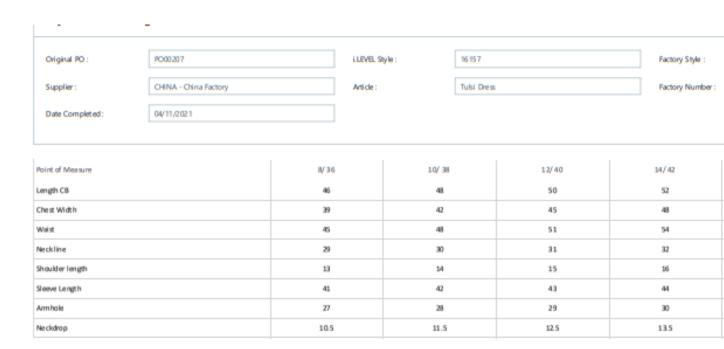


Grading spec

Once the sample fit is confirmed it's time to produce the grading spec.

Grading rules can be set up as well as standard measurements for different garments in order to avoid repetitive jobs.

It makes it faster and much easier for the supplier to read and understand.





The Production Portal

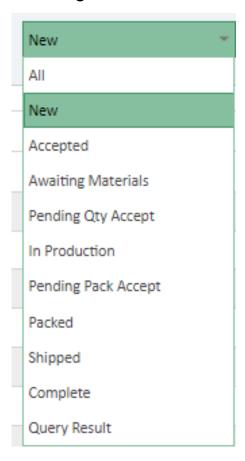
Once a supplier order is created in i.LEVEL, the user must right click and select > Send to portal

The supplier will be notified and can either print the order to PDF or download the information to file for importing into their own system (or possible translate to the local language).

Supplier Order Status

All statuses are changed by the supplier and are visible in i.LEVEL's supplier order, allowing the user to follow each step along the way to final shipment.

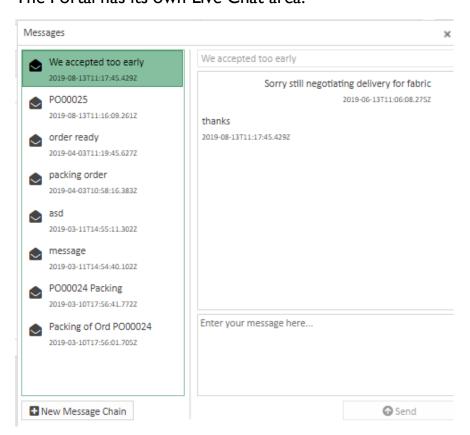
The supplier order will run through different statuses:





New	Supplier is advised of the new PO
Accepted	Supplier accepts the order
Awaiting Materials	Fabric & Trims have been ordered, now the user can
	only amend the order after acceptance from supplier
Pending Quantity	Only applicable if user asks for permission to change
Accept	the quantity after materials booked
In Production	Order has entered production
Pending Pack accept	Only applicable when the supplier entered packing
	quantity variates more than the acceptable +/-%
Packed	Order is ready for shipment
Shipped	Order has been handed over to the forwarder or
	forwarder has entered actual shipping details
Complete	Order has been received and booked into warehouse
Query Result	In case quality or quantity differs from the agreed

The Portal has its own Live Chat area:



Email alerts can be set for different areas of the process.

Shipping details can be entered by either the Supplier or the Forwarder.

